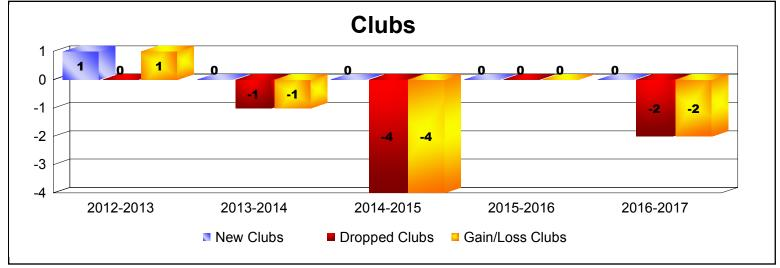
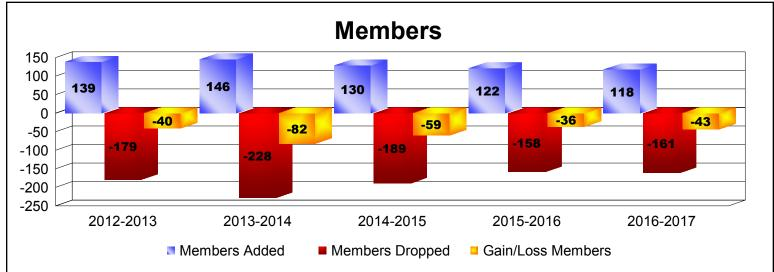
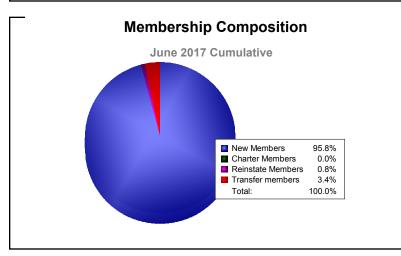
District 106 C

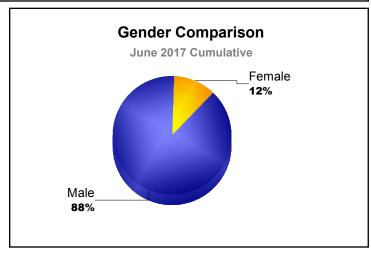
As of June 2017 Cumulative

Year	New Clubs	Dropped Clubs	Gain/ Loss Clubs	New Members	Charter Members	Reinstate Members	Transfer Members	Total Member Added	Total Members Dropped	Gain/ Loss Members
2012-2013	1	0	1	107	24	1	7	139	-179	-40
2013-2014	0	-1	-1	101	5	4	36	146	-228	-82
2014-2015	0	-4	-4	118	1	1	10	130	-189	-59
2015-2016	0	0	0	113	0	2	7	122	-158	-36
2016-2017	0	-2	-2	113	0	1	4	118	-161	-43
Average	0	-1	-1	110	6	2	13	131	-183	-52









MBR0065 Page 1 of 1 7/21/2017 12:49:26PM